SuperRatings Fundamentals - 31 December 2023

UniSuper

Accumulation Super (1)

1800 331 685 www.unisuper.com.au





















SuperRatings Assessment

Winner of the 2024 Fund of the Year, 2024 Sustainable Fund of the Year, 2024 MyChoice Super of the Year and 2024 Choice Insurance Offering awards, UniSuper is an industry fund established for those working in the Australian higher education and research sector and their families, with membership now open to the general public. The fund was further nominated as a finalist for the 2024 Advice Offering and 2024 Best Digital Offering awards.

UniSuper offers a range of 16 investment options to choose from, providing members with access to 7 Pre-Mixed and 9 Single Sector options. The Balanced (MySuper) option outperformed the relevant SuperRatings Index over all assessed time periods to 30 June 2023.

Fees are competitive and lower than the industry average across all account balances assessed. Members are able to switch investment options at no cost.

A full suite of insurance cover is offered, with Death and Total & Permanent Disablement (TPD) insurance cover automatically provided to eligible members upon joining the fund. Income Protection (IP) with a benefit period of 2 years, 5 years or to age 65, covering up to 85% of salary, is available following a 30, 60- or 90-day waiting period. Members have the ability to increase their default Death & TPD cover or apply for IP cover within 180 days of being first eligible to join the fund, without having to provide any medical evidence.

UniSuper provides members with access to a range of online fact sheets, calculators, educational videos and on-demand webcasts and podcasts. The fund's Member Online further allows members to view and update account details, as well as perform transactions, with a mobile app also available.

A "best value for money" superannuation fund. Well balanced across all key assessment criteria in a robust, secure and proven risk framework. The fund provides features that should assist most individuals to meet their retirement savings goals.

You should contact your financial adviser or this fund before making an investment decision.

Investment

Performance*	•••	80
Variety of Options	•••	80
Process	•••	51-74%
one and Charges		

Fees and Charges

Small Account (50K)	•••
Medium Account (250K)	•••
Large Account (500K)	••••



Insurance Covers and Costs

Death Insurance	•••
Death & Disablement	•••
Income Protection	•••



Member Servicing

Member Education	•••
Advice Services	•••
External Adviser Servicing	••••



Administration

Structure & Service	••••
Employer Servicing	•••



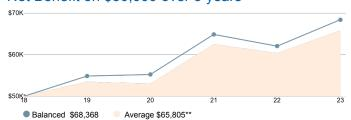
Governance

Trustee	Structure	ጴ	Risk	•	•	•	è
Hustee	Cti dotai c	Š	I CIOIC	_	•	•	



^{*} Past performance is not a reliable indicator of future performance

Net Benefit on \$50,000 over 5 years



^{**} The Industry Average measures \$50K invested in the primary rated investment option using actual net returns and fees as per the current PDS. Excludes the cost of insurance.

Typical Fees on \$50K

Type (Based on primary rated option)

Better than Average	Ø	Ø	Ø
Average Fees	\$546	\$2,372	\$4,595
This Fund's Basic Fees	\$351	\$1,371	\$2,646
ee Comparison	\$50K	\$250K	\$500K
Switching Fee			\$0
Transaction Cost (%pa)			0.09%
Indirect Cost Ratio (%pa)			0.00%
Investment Fee (%pa)			0.42%
Admin Fee (%pa)*			0.00%
Admin Fee (\$)*			\$96

^{*}Includes costs paid from reserves. ~Modelled on a small (\$500K) employer size. Discounts for larger employers may be obtainable.

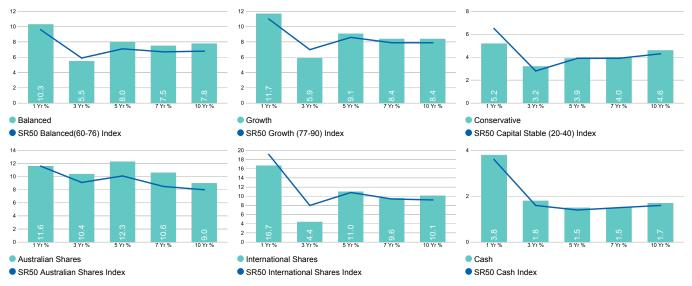
Investment Allocation



Core Investment Options Available

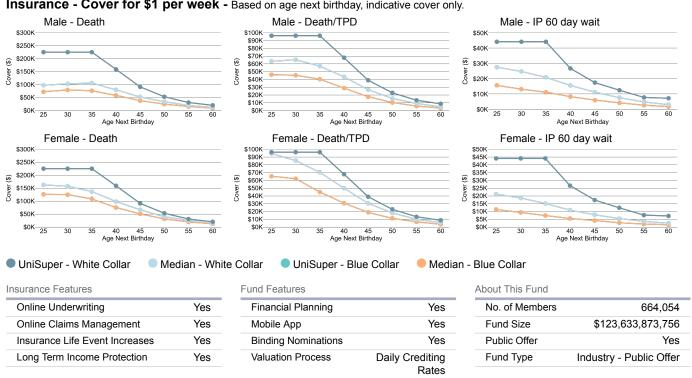
Diversified Options	Growth Assets
Balanced	66%
Growth	81%
Conservative Balanced	46%
Conservative	26%
Single Sector Options Australian Shares	
International Shares	
Australian Bond	
Cash	
Individual Shares	Term Deposits
Not Available	Not Available

Investment Performance - Key Options



Performance data is annualised for any period greater than one year.

Insurance - Cover for \$1 per week - Based on age next birthday, indicative cover only.



SuperRatings Assessment Scores Explained

SuperRatings' overall rating of a product is provided by our Platinum, Gold, Silver and Other ratings. The product's assessment across individual components such as investments, insurance and fees is split across quartiles represented by road signs. For instance, "110" denotes the best 25% of performers. SuperRatings: 1300 826 395 Research Analyst: Stella Han



Excellent: Score 75% - 100% Well Above Benchmark



Good: Score 51% - 74% Above Benchmark.



Average: Score 26% - 50% Benchmark.



Below Average: Score below 25% Below Benchmark.



Under Review Due to recent significant changes, this area is currently under review.



Alert

In the areas of governance, member servicing, administration, and investment process, the analysis is a qualitative one and the available information has been insufficient to provide a rating. Hence the ALERT symbol.

Issued by SuperRatings Pty Ltd ABN: 95 100 192 283 AFSL 311880 (SuperRatings) which has a commercial relationship with the financial product issuer related to this research. Any expressed or implied rating or advice is limited to General Advice and based solely on consideration of the merits of the financial product(s), without considering any person's particular circumstances. Past performance is not a reliable indicator of future performance. SuperRatings does not warrant the accuracy or completeness of the information in this report nor whether it may have material omissions or misstatements and disclaims all liability, to the extent permitted by law and regulation, in respect of this information. Read the Product Disclosure Statement and seek personal advice before making a decision on the financial product. Any ratings are the property of SuperRatings and must not be reproduced without written permission. © SuperRatings Pty Ltd. All rights reserved.